

EXTERIOR WALL SCONCES

LIGHTWAY INDUSTRIES

Lightway's Meridian Series includes the standard Half Round, Shielded Dakota, Specialty Variations, as well as the Rectangle, and Narrow collections. All collections in our best-selling Meridian Series are Wet Listed and made-to-order in America to satisfy your custom accommodations. Shipments include universal hardware and a 5-year warranty on LED components. Choosing to install Lightway's Meridian Series is an investment in your building's value and improvement.







Outdoor lighting provides safety and security around your property while adding curbside appeal by highlighting the building décor and natural landscaping. Our industrial-grade outdoor sconces cast light against the wall they have been mounted on as well as the immediate surroundings. Lightway's Meridian Series offers fixtures perfect for hospitality, multifamily, commercial, and residential establishments or pathways.



LED: 90% more energy-efficiency than an incandescent light bulb. Pros of our replaceable LED modules include brighter illumination, and longevity.



Wet Listed: UL and CUL inspected; these components withstand particularly harsh conditions, such as direct wind, rain, heat, sunlight, and seawater breezes.



ADA Compliant: Several fixtures in this series meet the Americans with Disabilities Act standards in size and installation.



Dimmable: All products include standard dimming via 0-10v interface.



Backup Battery: During a power outage the CEC compliant integrated battery automatically activates to provide at least 90 minutes of reliable emergency lighting.



Photocell: These integral sensors activate the fixture to illuminate when day turns to night.





TABLE OF CONTENTS

MERIDIAN SERIES

Half Round Collection
Features: MERW, MANW, MENW
Shielded Dakota Collection
Specialty Variations
Rectangle Collection
Narrow Collection













28435 Industry Drive., Valencia, California 91355

East Coast Sales: 866-350-0991 • fax 866-490-5754



Half Round Collection

Our Wet Listed Meridian Half Round Collection includes three customizable models. The variety of cage style options allows these fixtures to add style and functionality to all outdoor spaces. Choose from a variety of our finishes and powder coats. Contact your local sales representation for all custom cage or accent designs. The available heights in this collection include: 12", 16", 18", 26", 38", and 50".

- Steel housing with corresponding chassis mount available in 6 heights.
- Multiple light source options for specific illumination needs
- Optional integral photocell and battery backup
- 5-year product warranty on LED component



MERW

- 3/8" sq. accent bars and rings are extruded aluminum
- Available in 11 cage styles with optional accents



MANW

- Features flat accent bars made of extruded aluminum
 - Available in 6 cage styles



MENW

- Combination of 3/8" sq. and flat aluminum accent bars
 - · Available in 6 cage styles and optional accents

Finish Options

View our Finishes & Diffusers featurette for a bettter look at our selection. Each fixture's Specification Sheet will show finish availability.



Z1 Satin Bronze

Black Z3 Textured

Bronze

B2 Textured



T4 Shimmer

Gray







M16 Antique

Brass



W3 Textured

White





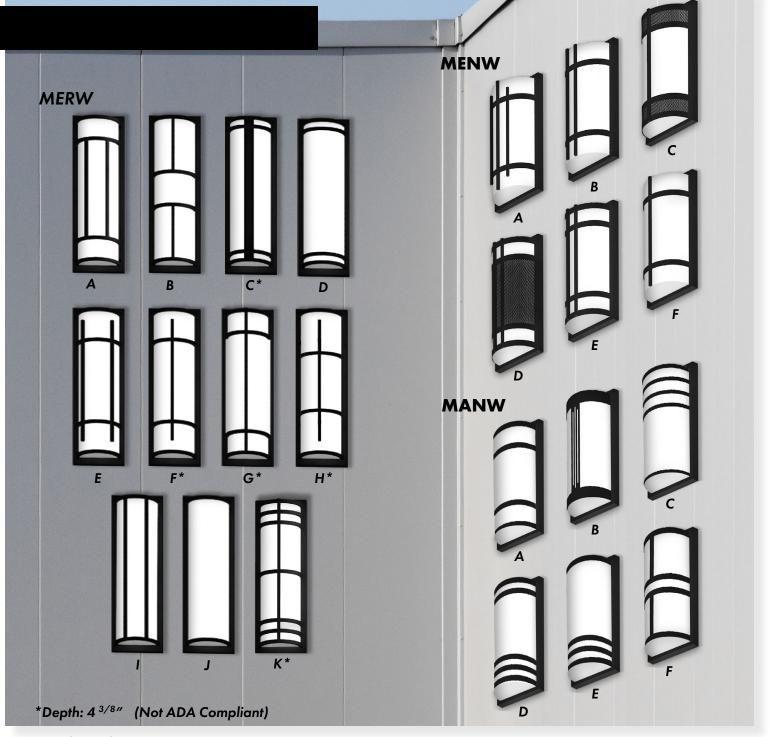






P1 Chrome





600/900/1100 Series Dimensions

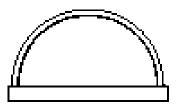
White smooth acrylic lenses come in three standard widths:



Depth: 4" Width: 6 ½"



900-LED
Depth: 5 ½"
Width: 9"




1100-LED Depth: 6 ½" Width: 11 ¼"



Shielded Dakota Collection

The decorative Shielded Dakota Collection is known for its sleek design of flat metal bands hovering over the acrylic lens. These timeless cage styles will satisfy all design possibilities. This collection is available in 4 different heights, with a set width of 9" and depth of 6".

- Offered in up to 15 finishes and powder coats
- Optional integral battery backup and photocell
- Height options include: 10", 16", 22 1/4", 26 1/2"
- Available LED dimming driver, up to 10%
- Multiple light sources available









DKVW DKLW DKAW

Finish Options

View our Finishes & Diffusers featurette for a better look at our selection. Each fixture's Specification Sheet will show finish availability.



B2 Textured

Black

















Gray











Z1 Satin Bronze







W2 Gloss White



P1 Chrome



The Shielded Dakota Collection also comes with a solid metal cover eliminating all front-facing light, as well as from laser cutouts. Ambient light is dispersed outwardly from opal top and bottom lenses. These fixtures evoke stability and structure in outdoor settings.



• Solid metal housing covers front facing light source

 Waffle accents highlight top and bottom illumination



MDIW
• Height options: 16", 26", 38",
50", 60"

• Available in 4 cage styles








This collection offers smaller-sized wall sconces, perfect for all common outdoor areas. Go for a simple solid shield, vertical cutouts, or opt for a custom design by contacting your local sales representative.

UDSW Overall Dimensions:

Height: 9" Depth:6 ½"

Width: 11 ½" MC: 3 ¼"





UDSW (A Cage) UDSW (B Cage)



Specialty Variations

You are sure to find the style and size fixture for any project in our Specialty Collection. Our Specialty Collection comes in a variety of finishes and powder coats. The top and bottom lights give off a pleasant wall illumination. Each cage design uses subtle and clean lines, making them a versatile option for all outdoor applications. The fixtures in the Specialty Collection have a similar construction as the Standard Collection with additional steel housing component features.

- Optional integral battery backup and photocell
- 5-year warranty on LED components
- Available LED dimming driver, up to 10%
- Multiple light sources available



• (600 LED)

• White powder coated solid shield looks like a lens during daytime, only downward light at night



MIAW • (900 LED)

· Partial sheild with decor slots that admit light



MFRW • (600/900/1100 LED)

• Steal finned plates create a dynamic appearance

Finish Options

View our Finishes & Diffusers featurette for a bettter look at our selection. Each fixture's Specification Sheet will show finish availability.



Z1 Satin Bronze



B2 Textured

Black

M13 Anodized



Gray



P2 Brushed

Aluminum





Brass



W3 Textured

White















ightway



MEIW

- Includes tapered 1" frame
- 7 cage options, shown below
- Width of 8 ½", Heights include:
 18", 20", 28"



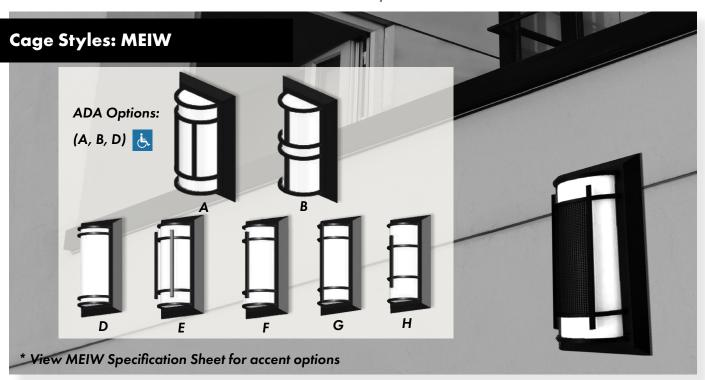
MRRW

- 5 round rings made of extruded aluminum
- Standard Dimensions: Height: 16" Width: 9" Depth: 5 ½"



MEFW

- (900/1100 LED)
- Art Deco extended vertical fins on top and bottom



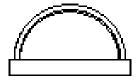
600/900/1100 Series Dimensions

White smooth acrylic lenses come in three standard widths:

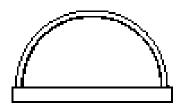


Depth: 4"
Width: 6 1/2"





900-LED
Depth: 5 ½"
Width: 9"



1100-LED Depth: 6 ½" Width: 11 ¼"



Rectangle Collection


The vertical and horizontal extruded aluminum bars give the Rectangle Collection its timeless appearance. These fixtures have front, top, and bottom illumination. With a standard width of 9", you have an option of five heights and up to six cage styles and accent placements. The available heights include 16", 20", 26", 38", and 50". Offered in ADA and non-ADA components, the Rectangle Collection is always a classic lighting option. This collection gives off an intense LED radiance with its simple and sophisticated design from day to night.





MINW

 Available in cage style (A,B,C,D) and 6 accent placements




Depth: 4"





MRAW

Offered in 6 cage styles and 6 accent placements



Depth: 5 1/2"

Finish Options

View our <u>Finishes & Diffusers featurette</u> for a better look at our selection. Each fixture's Specification Sheet will show finish availability.







MITW

- Diffuser is extruded white acrylic with DR additive making it vandel resistent
 - 6 height options
- Contact sales representative for custom requests



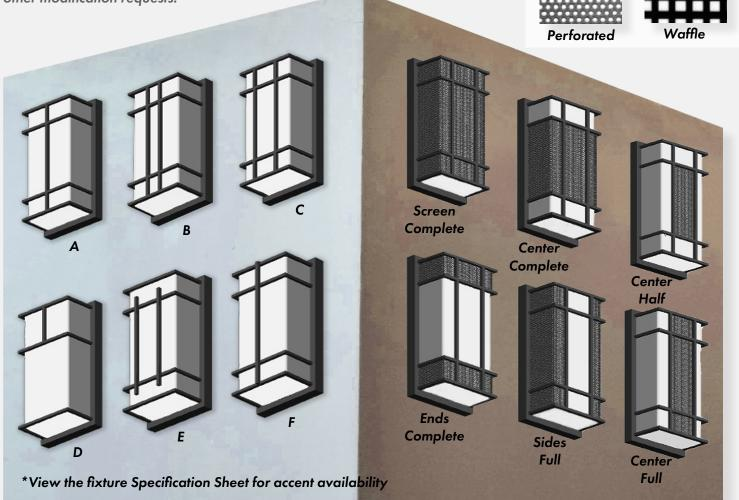
Accent Materials

Mesh

Solid

Cage Styles & Accent Placement

The array of accent options at Lightway allows our clients to customize the perfect fixture for any design agenda. Contact your local sales representative with any other modification requests.



Narrow Collection

The Narrow Collection can be made to look sleek and simple or creature and unique to fit any design vision. This collection is known for its slender 3 ½" width and 3" depth. These fixtures are made with steel housing and chassis, in addition to its vandal-resistant polycarbonate diffuser—all components in the collection mount on a 2x4 jbox or 4" square post. Customize any form and cover with two different finishes or powder coats. Battery backups are available for specific sizes. The Narrow Collection can be made to look sleek and simple, or creative and unique, to fit any design vision. These fixtures come in 5 hieghts; 13", 26", 38", and 50".



NEAW



- Little direct light aside from playful laser cut design
- Pairs well with chome or brass finishes, attractive in daytime and night



NEBW



- Modern skyscaper pattern of horizontal cut-outs
- Adds style and interest for both residential and commerical exteriors.







- **NECW**
- Generates strong direct light from exposed lens
- Simple and timeless design for all exterior facades



NEFW



- Side-lit design produces pleasant indirect light
- Various choices of powder coats and metal finishes for front face





Finish Options

View our Finishes & Diffusers featurette for a better look at our selection. Each fixture's Specification Sheet will show finish availability.



B2 Textured Black



M13 Anodized



P9 Brushed Nickel



W13 Pearl Beige









Z1 Satin Bronze

Z3 Textured Bronze



T4 Shimmer Gray



M16 Antique

Brass



W3 Textured White





W2 Gloss White



P1 Chrome













28435 Industry Drive., Valencia, California 91355

West Coast Sales: 800-325-4448 /661-257-0286 fax 800-323-2346 /661-257-0201

East Coast Sales: 866-350-0991 • fax 866-490-5754





